

Asian Journal of Agricultural and Horticultural Research

2(1): 1-6, 2018; Article no.AJAHR.43462

ISSN: 2581-4478

Field Studies on Supper Parasitism of the Larval Pupal Endoparasitiod *Opius pallipes* on the Tomato Leaf Miner *Liriomyza bryoniae* and the Serpentine Leaf Miner *Liriomyza trifolii* in Libya

A. R. Elkhouly¹

¹Department of Biology, Faculty of Education, Sabratha University, Zolton, Libya.

Author's contribution

The sole author designed, analyzed, interpreted and prepared the manuscript.

Article Information

DOI: 10.9734/AJAHR/2018/43462

<u>Editor(s,</u>

(1) Dr. Fatemeh Nejatzadeh-Barandozi, Department of Horticulture, Faculty of Agriculture, Azad Islamiz University of Khoy, West Azarbayjan, Khoy, Iran.

(2) Dr. Ahmed Medhat Mohamed Al-Naggar, Professor of Plant Breeding, Department of Agronomy, Faculty of Agriculture,
Cairo University, Egypt.

Reviewers:

(1) Theodore Munyuli, Busitema University Uganda, Uganda.

(2) B. Mahendran, Indian Agricultural Research Institute, India.

(3) Anonymous, Federal University of Technology, Nigeria.

Complete Peer review History: http://prh.sdiarticle3.com/review-history/26447

Short Research Article

Received 21st June 2018 Accepted 14th September 2018 Published 29th September 2018

ABSTRACT

Objectives: The present study aimed to investigate Super parasitism behavior of the larval pupal endoparasitoid *O. pallipes* in the field on two leaf mining insect hosts *L. trifolii* and *L. bryoniae* in Alojelat region during the winter growing season 2016/2017 using Broad bean (*Vecia faba*), as a host plant.

Methods: Broad bean (*Vecia faba*), was targeted as a host plant because it has a heavy infestation by the two leaf mining insects combined with a good population of *O. pallipes*. 100 parasitized larvae were collected. Larvae were checked and the number of the parasitoid immature stages were counted. Solitary parasitized and supper parasitized larvae were counted for the two insect hosts.

Results: Super parasitism caused by *O. pallipes* females on *L. trifolii* recorded high numbers during December and April and reached its peak on December 31st recording (36 superparasitized larvae/100 parasitized ones), while the host population recorded (136 *L. trifolii* larvae/100 leaflets) at the same time. Super parasitism decreased to its lowest number on March

4th recording (6 super parasitized larvae/100 parasitized ones) where the host population recorded (251 larvae/ 100 leaflets) at the same time. While, super parasitism caused by *O. pallipes* females on *L. bryoniae* recorded high numbers during December and April and reached its peak at December 17th recording (27 super parasitized larvae/100 parasitized ones), while the host population was (73 larvae/100 leaflets), The lowest number of super parasitism was observed on March 11th (4.0 super parasitized larvae/100 parasitized ones) when the host population was (142 larvae/100 leaflets) at the same time.

Conclusion: O. pallipes females reached its highest numbers at the low population levels of the insect host on either L. trifolii or L. bryoniae with low preference towards L. trifolii so, super parasitism by O. pallipes recorded slightly high numbers on L. trifolii larvae compared with L. bryoniae.

Keywords: Super parasitism; O. pallipes; L. trifolii; L. bryoniae; Libya.

1. INTRODUCTION

Braconidae (Hymenoptera) is one of the most fascinating, diverse, and beneficial groups of insects. Braconids are valued for their ability to kill different pest insects, especially forest pests and insects that cause economic damage to some important vegetable and ornamental crops. However, they are underused as biocontrol agents, as many species are understudied or simply unknown to science. Currently, there are more than 19,000 described species [1], making Braconidae the second largest family in Hymenoptera next to its sister lineage, Ichneumonidae. Approximately 20,000 species have been described since 2005. However, the known species likely represent only 30-50% of the actual number of species on Earth [2]. Members of Braconidae have a wide range of parasitic lifestyles and a few rare species are herbivorous [3]. Generally, parasitic Braconids are either ectoparasitic, feeding on the outside of their host, or endoparasitic, feeding from within their host. Braconids may cause permanent paralysis of the host upon oviposition, and thus the host can no longer continue development (Idiobiosis) [4–6]. Alternatively, some parasitoids allow their hosts to continue development throughout much of the parasitoid's life (Koinobiosis) [4]. Many Braconids can be solitary, with one individual using one host. However, others are gregarious, as multiple parasitoids from the same mother utilize the same host [7]. Polyembryony (more than one embryo from a single egg) also occurs among some Braconids, although it is relatively rare [8]. Opiinae is a large subfamily containing over 1863 described species in 33 genera worldwide [9]. Opiinae often parasitise a late larval instar, but species are known to infest eggs and early instar larvae. The most favored host families are Agromyzidae, Anthomyiidae, Tephritidae, and

Ephydridae [10]. O. pallipes which live as endoparasitoid of the dipteran larvae and pupate within the puparium of the host was recorded on some Agromyzid leafminers such as L. trifolii. L. bryoniae and L. strigata [11]. Hendrikse [12] studied the searching behavior of O. pallipes and reported, the female hovers around the leaves. After landing on the leaf, she scans the leaf surface by antennae and deposit eggs by ovipositor when the host larva is found. She may reject or lay eggs on it. Older larvae are found faster than younger ones. Host feeding (killing host with no oviposition) is never observed. O. pallipes females can detect plants infested with leafminers and can discriminate between parasitized and unparasitized hosts. El.Khouly [13] concluded that the female of the larval endoparasitoid O. pallipes pupal successfully deposit eggs in the 2^{nd} or 3^{rd} of L. trifolii instar larvae. The parasitoid eggs or larvae could successfully complete their development in the host larvae and even after pupation. So, host size was not an important factor in parasitism. El. Khouly [14] studied the influence of the female feeding diet on some biological aspects of the O. pallipes and found that, the number of deposited eggs, number of parasitized larvae and, number of super parasitized larvae per female were insignificantly high when the females were fed on 10% sugar solution recording 9.1±4.5 eggs/ female, 6.7±2.8 parasitized larvae/ female and 1.7±1.8 super parasitized larvae / female, respectively with insignificant differences. concluded that. oviposition, postoviposition periods and female longevity were significantly affected with different diet treatments.

El. Khouly [14] concluded that, superparasitism caused by *O. pallipes* females on *L. trifolii* larvae reached its highest numbers on the low

population levels of the host; and the reveres is true.

From the available literature very few authors have studied the biological behavior of *O. pallipes* [13-17]. Therefore, the present investigation was undertaken to study superparasitism behavior of the larval pupal endoparasitoid *O. pallipes* on two leaf mining insect hosts *L. trifolii* and *L. bryoniae*.

2. MATERIALS AND METHODS

2.1 Seasonal Abundance of the Tomato Leaf Miner *L. bryoniae* and the Serpentine Leaf Miner *L. trifolii*

Broad bean (*Vecia faba*), was targeted as a host plant because it has a heavy infestation by the two leaf mining insects combined with a good population of *O. pallipes*. Hundred infested leaves with *L. bryoniae* and another Hundred infested ones with *L. trifolii* were taken. Some leaves had the two types of infestation, only the targeted leafmining species (*L. bryoniae* or *L. trifolii*) were counted in each group. Samples were kept in plastic bags and transferred to be examined in the laboratory. Number of *L. bryoniae* and *L. trifolii* larvae were counted and recorded.

2.2 Superparasitism of the Parasitoid O. pallipes

To evaluate superparasitism for the parasitoids O. pallipes, 100 parasitized larvae were collected. Larvae were checked and the number of the parasitoid immature stages was counted according to Linden and Achterberg [16]. The leafminer larvae were dissected under the microscope. Each leaf miner larva was removed from the leaf and put in a droplet of water. At a magnification of 48x, the larvae were opened with a pair of minute tweezers. The contents of the larvae and the parasitoid immature stages spread in the droplet of water. The parasitoid eggs or larvae could be counted and recorded. Normal agricultural practices of fertilizing and irrigation were followed and no chemical control measurements were applied. Samples were taken from the appearance of the emergence of the first leaves and continued weekly until harvest.

3. RESULTS

3.1 Superparasitism on *L. trifolii*

As shown in Fig. 1, superparasitism caused by *O. pallipes* females recorded high numbers during December and April and reached its peak on December 31th recording (36 superparasitized larvae/100 parasitized ones), while the host population recorded (136 *L. trifolii* larvae/100 leaflets) at the same time. Superparasitism decreased to its lowest number on March 4th recording (6 superparasitized larvae/100 parasitized ones) where the host population was (251 larvae/ 100 leaflets) at the same time.

3.2 Superparasitism on L. bryoniae

As shown in Fig. 2, superparasitism caused by *O. pallipes* females recorded high numbers during December and April and reached its peak on December 17th recording (27 superparasitized larvae/100 parasitized ones), while the host population was (73 larvae/100 leaflets), The lowest number of superparasitism was observed on March 11th (4.0 superparasitized larvae/100 parasitized ones) when the host population was (142 larvae/100 leaflets) at the same time.

4. DISCUSSION

The larval pupal endoparasitoid O. pallipes prefers the low densities of its host which occurred in the first and last month of the growing season, so O. pallipes females didn't find enough host larvae to distribute their reproductive output in solitary parasitism, by the time when L. trifolii is highly abundant super parasitism occurs at very low numbers. The same behavior also occurring on L. bryoniae but because O. pallipes showed low preference towards L.bryoniae compared with L. trifolii, so the relatively low populations of O. pallipes on L.bryoniae combined with low numbers of superarasitised larvae (Fig. 3). Superparasitized larvae/female recorded by El-Khouly [14] were 2.1 and 1.7 on the second and third instars of L. trifolii larvae with no significant differences in laboratory study.

In a laboratory study *O. pallipes* females showed higher preference towards *L. trifolii* larvae than *L. bryoniae* in a choice test and less preference

towards *L. trifolii* in no choice test. A possible explanation is that in no choice test either *L. trifolii* or *L. bryonia*e larvae were the only available host so *O. pallipes* females had to deposit eggs and feed on the available insect host, while in the choice test the parasitoid females had the chance to choose their preferred host [14]. The preference of *L. trifolii* may be due to mining behavior of its larvae that mines the upper palisade Mesophyll of the leaves, while *L. bryonia*e larvae mines the spongy Mesophyll [18]. Moreover the nutrition contents of *L. trifolii* larvae may be more preferred to *O. pallipes* females than *L. bryonia*e. [15] Linden used *O. pallipes* which thought to be the promising

endoparasitoid against *L. bryoniae* in Dutch greenhouses but *O. pallipes* failed to control *L. bryoniae*. Dissection of the leaf miner larvae showed that *O. pallipes* females could successfully put the eggs but the eggs were encapsulated and failed to be developed. This may explain the low preference of *O. pallipes* females towards *L. bryoniae* larvae. We cannot also role out the very enormous competition of the larval ectoparasitoid *Diglyphus isaea* that needs high densities of its insect host with a very high killing capacity of its females that kill more leafminer larvae for feeding than those for oviposition, in both cases host larvae are not suitable as a host for *O. pallipes*.

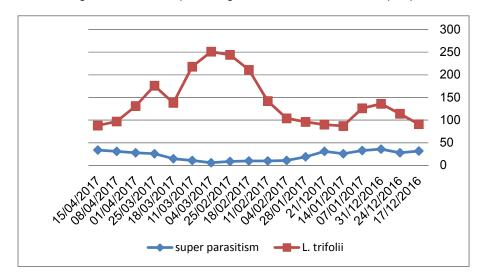


Fig. 1. Superparasitism of *O. pallipes* (superparasitized larvae/100 parasitized ones) as affected by the numbers of *L. trifolii*

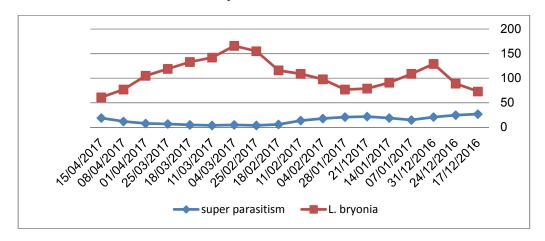


Fig. 2. Superparasitism of *O. pallipes* (superparasitized larvae/100 parasitized ones) as affected by the numbers of *L. bryoniae*

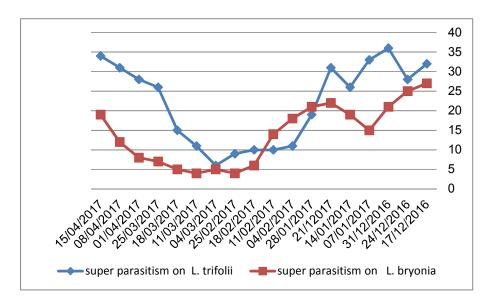


Fig. 3. Number of super parasitized larvae of L. bryoniae and L. trifolii by O. pallipes

5. CONCLUSION

It could be concluded that superparasitism caused by *O. pallipes* females reached its highest numbers at the low population levels of the insect host on either *L. trifolii* or *L. bryoniae* with low preference towards *L. trifolii*. In fact further studies on this behavior should be undertaken because *O. pallipes* is describing as a solitary parasitoid and very few studies are available while, the description of the biology of this parasitoid needs more efforts.

COMPETING INTERESTS

Author has declared that no competing interests exist.

REFERENCES

- Yu DS, Horstmann K, Van Achterberg C. Taxapad: Scientific names for information management. Biological and Taxonomical Information: Ichneumonoidea 2011 [CD]. Taxapad, Vancouver, British Columbia; 2011.
- 2. Jones OR, Purvis A, Baumgart E, Quicke DLJ. Using taxonomic revision data to estimate the geographic and taxonomic distribution of undescribed species richness in the Braconidae (Hymenoptera: Ichneumonoidea). Insect Conservation and Diversity. 2009;2:204–212.
- Austin A, Dangerfield PC. Biology of Mesostoa kerri (Insecta: Hymenoptera:

- Braconidae: Mesostoinae), an endemic Australian wasp that causes stem galls on *Banksia marginata*. Australian Journal of Botany. 1998;46:559–569.
- Askew RR, Shaw MR. Parasitoid communities: Their size, structure and development. In Insect Parasitoids, 13th Symposium of Royal Entomological Society of London. Edited by J. Waage and D. Greathead. Academic Press, London, U.K. 1986;225–264.
- Gupta VK, (Editor). Advances in parasitic hymenoptera research. E.J. Brill, New York: 1988.
- Wharton RA. Bionomics of the braconidae. Annual Review of Entomology. 1993;38: 121–143.
- 7. Clausen CP. Entomophagous insects. MacGraw-Hill, New York; 1940.
- Lu JF, Hu J, Fu WJ. Levels of encapsulation and melanization in two larval instars of Ostrinia furnacalis Guenée (Lep., Pyralidae) during simulation of parasitization by Macrocentrus cingulum Brischke (Hym., Braconidae). Journal of Applied Entomology. 2006;130:290– 296.
 - DOI: 10.1111/i.1439-0418.2006.01054.x
- 9. Yu DS, van Achterberg C, Horstmann K. Interactive catalogue of World Ichneumonoidea, Taxonomy, Biology, Morphology, and Distribution, Compact Disc; 2006.
- Fischer M, Koponen M. A survey of Opiinae (Hymenoptera, Braconidae) of

- Finland, part 1. Entomol. Fennica. 1999; 10:65–93.
- Wharton. The status of certain Braconidae (hymenoptera) cultured for biological control programs, and disruption of new species Macrocentrus. Proc. Entomol. Soc. Wash. 1984;86:902-912.
- Hendrikse A. A method for mass rearing two Braconid parasites (*Dacnusa sibirica* and *Opius pallipes*) of the tomato leafminer *Liriomyza bryoniae*. Mid. Fac. Land Bouww. Rijksuniv. Gent. 1980;45:563-571.
- El Khouly AR. Studies on some natural enemies associated with the serpentine leaf miner *Liriomyza trifolii* (Burgess). M. Sc. Thesis, Fac., Agric., Mansoura Univ. 2003;116.
- El Khouly AR. Efficiency of some hymenopterous parasitoids on serpentine leaf miner *Liriomyza trifolii* (Burgess). PhD. Thesis, Fac., Agric., Mansoura Univ. 2009; 185.
- Linden A. Addition of exotic leaf miner parasites Chrysocharis parksi and Opius dimidiatus to the native Dutch parasite

- complex on tomato. Med. Fac. L and Bouw. RijKs Univ. Gent. 1986;51(3a): 1009-1015.
- Linden A, Achterberg C. Recognition of eggs and larvae of the parasitoids of *Liriomyza spp*. (Diptera: Agromyzidae; Hymenoptera: Braconidae and Eulophidae). ENT. BER. AMST. 1989; 49(9):138-140.
- 17. Elkhouly AR, Husen A. Shafsha, Elmabruk A. AL Hireereeq, Mohamed O. Albasha, Elkesh MM. Insect Host Preference by the Larval-pupal Endoparasitoid *Opius pallipes* Wesmael (Hymenoptera: Braconidae) ecological and biological studies in Ojilate Region Libya. Journal of Advances in Biology & Biotechnology. 2017;11(1):1-5. Article no. JABB.28859. ISSN: 2394-1081.
- Hannou MA, Hegazi EM. Effects of faba bean cultivars and potassium fertilization on population of *Liriomyza spp.* J. Agric., Sci., Mansoura Univ. 1996;21(12):4565-4574.

© 2018 Elkhouly; This is an Open Access article distributed under the terms of the Creative Commons Attribution License (http://creativecommons.org/licenses/by/4.0), which permits unrestricted use, distribution, and reproduction in any medium, provided the original work is properly cited.

Peer-review history:
The peer review history for this paper can be accessed here:
http://prh.sdiarticle3.com/review-history/26447